Name:	Per:

Rise of Indian Nationalism Webquest Packet

Hook - Setting the Stage

Step 1: Read the three situations and the accompanying questions. Circle whether you think "no" or "yes" for each situation. Then explain.

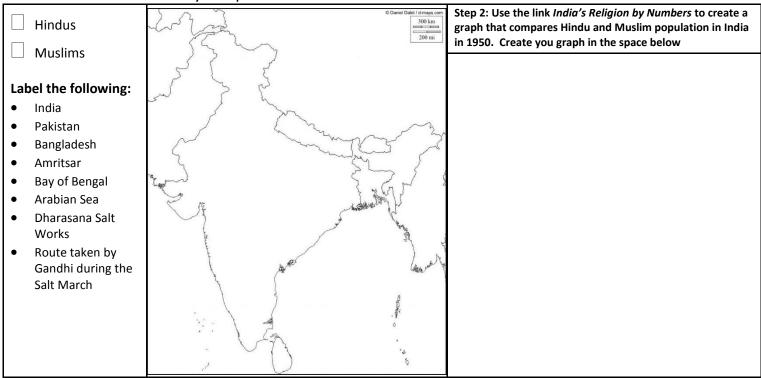
Situation 1: **No Yes**Explanation: (If no, why? If yes, how?)

Situation 2: **No Yes**Explanation: (If no, why? If yes, how?)

Situation 3: **No Yes**Explanation: (If no, why? If yes, how?)

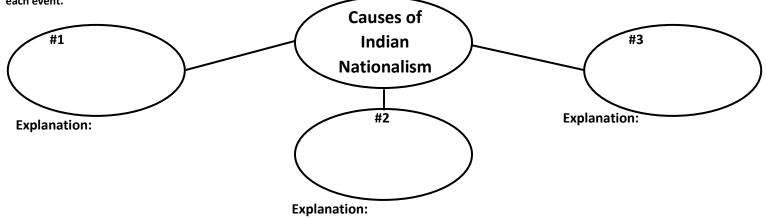
Religion in India

Step 1: Use the map on the website to shade in the location of Muslims and Hindus in British controlled India. Then use the internet to find the identified locations and label them on your map.



The Rise of Indian Nationalism

Step 1: Read the secondary source and watch the video on the rise of Indian nationalism. As you are reading the text and watching the video, complete the mind map below by identifying and explaining three events the led the growth of Indian nationalism. Include a basic picture/image that represents each event.



Civil Disobedience

Cton	1. Dood	the tu		h.,	Candhi a	- ha	ancurar	+ha	fallowing	auestions.
Step	t: Kead	tne tw	o auotes	DΥ	Gandni a	ana i	answer	tne	TOIIOWING	auestions.

- 1. How is soul-force different from body-force?
- 2. What do Gandhi's writings suggest about his view of suffering? Use examples from both documents.

Step 2: Watch the video clip and write down three examples of Gandhi using or advocating nonviolence and/or civil disobedience.

1)

2)

3)

Step 3: Read the Salt March primary source. Then answer the following questions.

- 1. Why is Gandhi so opposed to the salt tax?
- 2. What is the specific act of civil disobedience that Gandhi is threatening to carry out? What message did Gandhi want to send?

Step 4: Read the March on the Dharasana Salt Works primary source. Then answer the following questions.

- 1. Where was Gandhi on the day of the march?
- 2. How is this event an example of the power of nonviolent resistance and civil disobedience?

Check for Understanding

Choose the best answer for each question. You may use the information on this packet to help you answer the questions correctly. After you finish click the <u>View your score</u> link and read the feedback for each question (including the ones you got right). For any question answered incorrectly, use the feedback to write the correct answer in the form of a sentence.

Score:	/4
score:	/4

Test Corrections:

Gandhi Interview

Step 1: Watch the interview of Gandhi and complete the chart below.

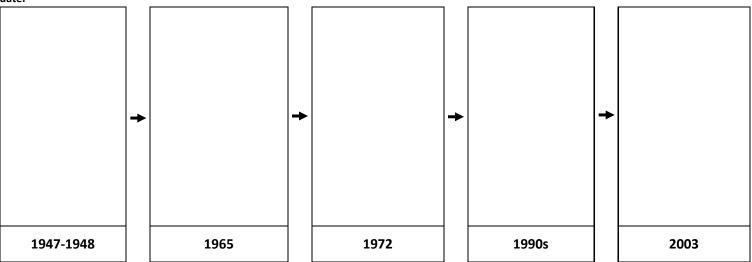
What did Gandhi say? (Summarize)	What did Gandhi wear? Why?	What did this interview tell you about Gandhi's character?			

Legacy of Gandhi

Step 1: Watch the Mini Bio on Gandhi and decide what you think Gandhi's legacy is. Then use examples from the video that support your answer.	Step 2: Use the SCAMS strategy to analyze the political cartoon.
What is Gandhi's legacy?	
	С
Give 3 examples from the video that support your answer.	A
1)	
2)	M
3)	s

Current Event

Step 1: Read the background essay then watch the video. While watching the video complete the timeline below by indicating what took place on each date.



Practice Quiz

Take the practice quiz. You may use the information on this packet to help you answer the questions correctly.

After you finish the quiz click the <u>View your score</u> link and read the feedback for each question (including the ones your got right).

For any question answered incorrectly, write the correct answer in the form of a sentence.

_	1	1	\cap
Score:	/	Τ	U
	,	_	_

Test Corrections:

Kahoot!