	_
Name:	Per:

Holocaust Webquest Packet

Overview - Setting the Stage

Step 1: Read the "Holocaust Overview" and answer the questions below.

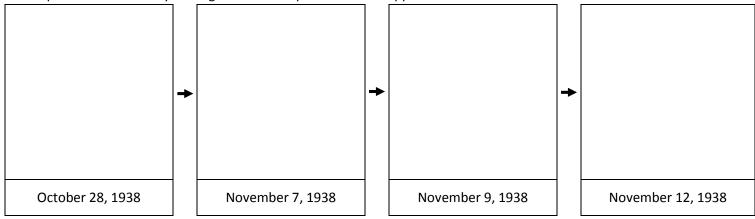
- 1. What was the Final Solution to the Jewish Question?
- 2. Roughly, how many Jews in Europe were killed during the Holocaust? Hint: Look for a Fraction.
- 3. Other than Jews, who else was targeted by Nazi's during the Holocaust?

Kristallnacht -Night of Broken Glass

Step 1: Read the article "Night of Broken Glass" and complete the tasks below.

1. What was Kristallnacht and why did it happen?

2. Complete the timeline by writing a brief description of what happened on each date



Step 2: Watch the video and record the data in chart below. Answer the reflection question at the end.

Kristallnacht Data		
Number of Synagogues (Jewish places of worship) Destroyed		
Number of Jewish establishments vandalized and/or looted		
Number of Jews murdered		
Number of Jews arrested		
Amount Jews were fined		

What started to happen to Jews after Kristallnacht?

Why is it important to teach about events like the Holocaust?

<u>Ghettos</u>		
Step 1: Read the article "Life in the Ghettos" and a		
1. Describe the living conditions in the ghe	ettos.	
2. Describe the life of a child in the ghetto:	s.	
3. What happened to the Jews who were o	deported from the Lodz Ghetto?	
5. What happened to the sews who were t	reported from the 2002 Ghetto.	
	e down 4 notes, reflections, and/or observations be	low.
1)		
2)		
2)		
3)		
4)		
4)		
Ston 2: View the mans showing the location of ghe	ttos/deportation routes/concentration camps/dea	th camps of the Then complete the graphic
organizer.		
Observe Describe what you see. What do you notice first?	Reflect Why do you think this map was made? How are the	Question Write down any questions you may have?
What are your general observations? What place or places are being shown?	two maps similar/Different? What can we conclude by comparing the two maps?	Who – What – When – Where – Why- How
p.acco a.e se.iig s	companing the time maps.	

Step 3: View the 3 photos that depict what occurred during Kristallnacht. In the space below, write a brief reflection on what you think Jews in the 3rd

Reich must have been feeling. Use specific evidence from the photos to justify your reflection.

The Final Solution

1)

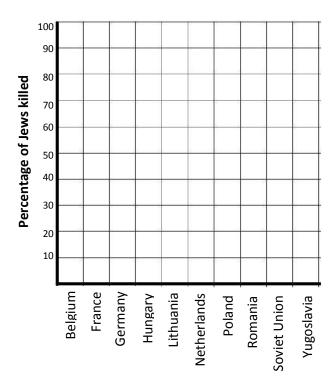
2)

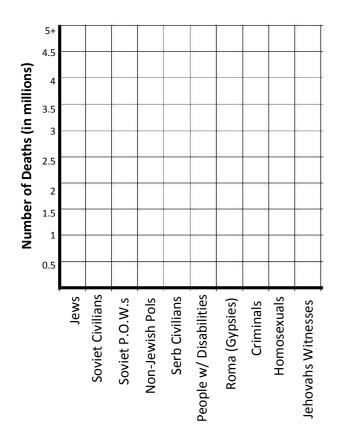
Step 1: Read the article "The Final Solution". Write a 3-4 sentence sum	mary of the article in your own words.	Your summary should focus on the
escalation of anti-Jewish policy in Nazi Germany and how that eventual	ly led to the 'final solution'.	

Step 2: Watch the video on the Final Solution. Write down 3 notes, reflections, and/or observations below.

3)	
Step 3: Watch the drone footage of	the Auschwitz Concentration Camp. Then complete the sentences frames below.
 I was surprised 	
·	
I expected	
• I felt	
 Once you have opene You can now scroll thing Scroll through the diff Use the arrow You can click of Click on the read more 	tue tour of Auschwitz. Follow the steps below can complete the chart based on what you decided to observe. It to website click on the word Panoramas in the bottom/center portion of the screen. Fough the various areas of the Auschwitz that are open for people to tour (there are a lot) derent areas, when you come to one you would like to tour click on it. It is on your keyboard, or the mousepad to look around the room/area on the arrows on the screen to move around the room/area are tab and read the information about the room/area you are viewing and the reading, complete the chart below. You must visit at least 4 different areas to
Room/Area Name	General Information, Observations, Thoughts, Impressions, etc.

Step 5: Click on the links giving data on the number of deaths of Jews and other groups during the Holocaust. Then create two charts to display that data.





Step 6: Look at the pictures being shown and read each caption. For each picture, fill out the graphic organizer below.

Picture	People	Objects	Activities	Personal Reflections
1				
2				
3				
4				
5				

Liberation & Survivors

Step 1: Read the article "Liberation" and answer the 3 questions below.

- 1. Which Allied nation was the first to liberate a concentration camp? When did this occur?
- 2. How did American journalist Bill Barrett describe the condition of the liberated prisoners at the Dachau concentration camp?
- 3. How did survivors of camps react to being liberated?

ummarize h	is thoughts and feeli	ings. You do not need to read the ac	ccompanying article.
		holocaust survivor. And answer the	
How did th	is survivor know tha	t he had been liberated? How did he	react?
What was 1	the first thing this su	rvivor did once he knew he had been	liberated?
tep 4: Watcl	h the videos of holo	caust survivors explaining their expe	riences. Complete the graphic organizer.
Video	Survivors Name	Place(s) Imprisoned	Experiences
1			
2			
۷			
3			
<u>Quiz</u>			
fter you fini	sh the quiz click the <u>'</u>		help you answer the questions correctly. edback for each question (including the ones your got right).
	/8	essign white the confect unswer in the	
est Correc	ctions:		

Step 2: Click the link and watch the video testimony of a concentration camp liberator (Rocky Blunt, Infantryman U.S. Army). In the space below,